
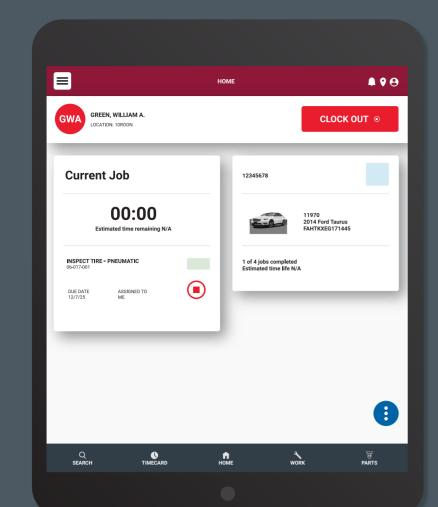

# **AssetWO**RKS









# FOR AN AUDIT

Fleet audits can be complex, but they don't have to be stressful. With the right preparation and tools, you can stay compliant, organised, and confident-no matter when the audit hits.

### Pre-Audit Checklist: What You'll Need

Before an audit, ensure your key records are up to date and easily accessible. Start with vehicle maintenance logs, daily inspection reports, fuel usage, and purchase history. Include driver certifications, training records, and all licensing, registration, and insurance documents. Also, have your work order history and parts inventory ready—along with a full asset inventory list that shows each vehicle's location and status.

**Avoid Common Mistakes: What Can Lead to** 

## **Audit Issues** Audits can go off track fast due to missing or incomplete

maintenance records, outdated or expired registrations, or inconsistent odometer readings. Manual data entry and unverified fuel transactions are red flags too—invest in systems that reduce risk.

### Prepare With Confidence: What Auditors **Typically Focus On** Auditors want to see that you're proactive with preventive

maintenance, not waiting for breakdowns. They'll check your compliance with regulations, review asset utilization, and vehicle turnover trends, and compare your documentation to your stated policies. Environmental and fuel efficiency metrics, such as emissions and sustainability records, may be under the microscope too.

### **Build Good Habits: How to Stay Audit Ready Year-Round** Being prepared shouldn't be a last-minute scramble. Use fleet

software to schedule and track required services before they're overdue, and set automated alerts for PMs and inspections to stay ahead of schedule. Integrate your fuel, maintenance, and compliance systems to ensure consistent data across the board. Digitise your records to store them securely, run quarterly internal audits to spot small issues early, and train your staff to log and store documentation properly.

**Bonus Tip: Use Fleet Management Software** 

The easiest way to stay prepared is to let your technology do the heavy lifting. A solution like AssetWorks automates data collection, generates instant audit-ready reports, and connects all your key systems for complete operational visibility. It helps and ensure your documentation is always complete, consistent,

your organisation reduce errors, eliminate manual processes, and compliant.

Stay compliant with ease. Discover how AssetWorks can help at assetworks.co.uk.

